
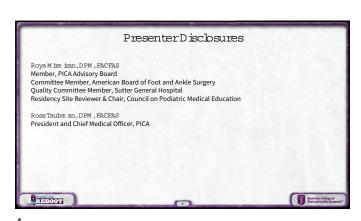
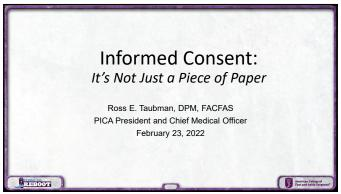
February 23, 2022 Documentation















6





7

The Parts

The Procedure


Who's the Surgeon? Addressing Resident's Participation

Potential Benefits and Outcomes

Potential Risks and Complications – Be Specific!


Alternatives to Surgery

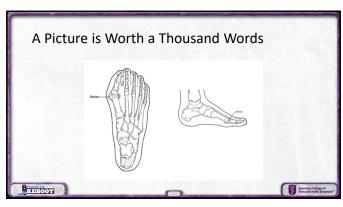
Pictures – Yay or Nay????



9








13 14





15

Electronic Medical Records — Friend or Foe?

• The Good news...You Can Read it!

• The Bad News...They (the plaintiff) Can Read it Too!

• Audit Trails are not Your Friend

• Leave Emotion Out of It!

• Proper Way to Alter Your Note

Documentation

This is The Single Greatest Asset in Winning a Lawsuit

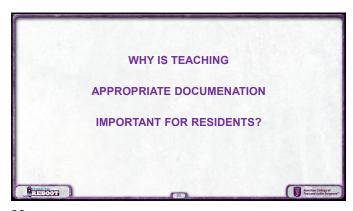
Document Every Note as if You Expect to be Sued
Include What You Did and Why
Document When You Deviate from Common Practice – (e.g. DVT Prophylaxis)

If You Didn't Write it Down, You Didn't Do it!

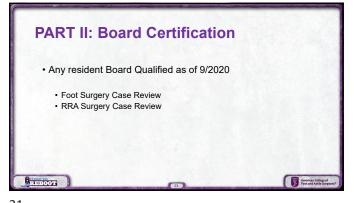
READ YOUR Note before you Finish it!

17 18





19 20

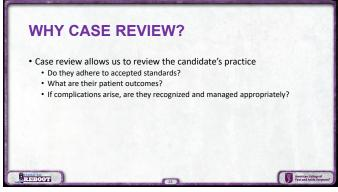


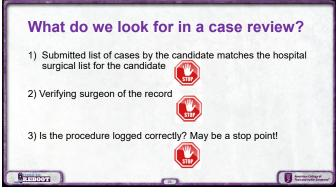
ABFAS- MISSION

The American Board of Foot and Ankle Surgery (ABFAS)

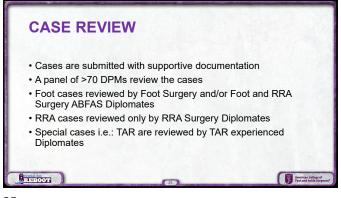
strives to protect and improve the health and welfare of the public by advancing the art and science of foot and ankle surgery. To accomplish this goal, ABFAS grants certification status to candidates who successfully meet the guidelines for demonstrating competency and proficiency in the art and science of foot and ankle surgery.

21 22





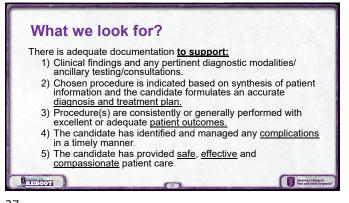
23 24



What do we look for in a case review?

1) Are all required documentations available for review?
Radiographs (WB, if indicated)
H&P
Progress notes
Consultation notes
Pathology/lab reports, if indicated

25 26



Case Review Documentation Challenges

Absence of pre-operative work-up
Lack of indication for surgery/selected procedure
Poor patient selection
Inadequate imaging studies: Failing to show pathology
Below standard of care treatment: premature WB, etc
Failure to identify poor outcome: lack of documentation or improper reading of images
Improper technique or fixation

27 28



What Can You Do to Help?

Teach the residents on

1) appropriate documentation
Indication
Selected procedure
Documenting lab/imaging results
2) how to document when there is a complication

Read their progress notes and critique

Have them do a chart review of a co-resident and discuss weakness of the documentation (workshop on charting)



